Empowerment, Commitment, Quality, & Integrity



Membership Report May 2024

Open Mandated Seats



• None

Matrix as of Today					
What is the total number of Planning Council members according to Council Bylaws?	35				
The current number of Planning Council members:	24				
Of the total number of Planning Council members, the number of PWH is:	14	58%			
Of the total number of Planning Council members, the number of unconflicted/ unaligned PWH is:	9	37.5%			
Of the number of Planning Council members, the number with a conflict is:	8	33%			
Do at least two members (PWH) of the Planning Council publicly disclose their HIV status?	Yes				



Current Reflectiveness: Race/Ethnicity

Race/Ethnicity	HIV Prevalence in EMA/TGA		Total Members of the PC/PB		Unaffiliated RWHAP Part A Clients on PC/PB	
	Number	Percentage (include % with #)	Number	Percentage (include % with #)	Number	Percentage (include % with #)
White, not Hispanic	3,809	27.40%	3	12.50%	2	22.22%
Black, not Hispanic	5,467	39.32%	13	54.17%	4	44.44%
Hispanic	4,290	30.86%	7	29.17%	3	33.33%
Asian/Pacific Islander	126	0.91%	0	0.00%	0	0.00%
American Indian/Alaska Native	14	0.10%	0	0.00%	0	0.00%
Multi-Race	197	1.42%	1	4.17%	0	0.00%
Other/Not Specified		0.00%	0	0.00%	0	0.00%
Total	13,903	100%	24	100%	9	100%



Current Reflectiveness: Gender

	HIV Prevalence in EMA/TGA		Total Members of the PC/PB		Unaligned RWHAP Clients on PC/PB	
Gender	Number	Percentage (include %	Number	Percentage (include %	Number	Percentage (include %
Gender	Hamber	with #)	TVGIIIDCI	with #)	14dilloci	with #)
Male	10,499	75.52%	11	45.83%	7	77.78%
Female	3,334	23.98%	12	50.00%	1	11.11%
Transgender: male-to-female	69	0.50%	1	4.17%	1	11.11%
Transgender: female-to-male	1	0.01%	0	0.00%	0	0.00%
Other gender identity	-	0.00%	0	0.00%	0	0.00%
Total	13,903	100%	24	100%	9	100%



Current Reflectiveness: Age

	HIV Prevalence in EMA/TGA		Total Members of the PC/PB		Unaligned RWHAP Clients on PC/PB	
		Percentage		Percentage		Percentage
Age	Number	(include %	Number	(include %	Number	(include %
		with #)		with #)		with #)
13-19 years	60	0.43%	0	0.00%	0	0.00%
20-29 years	1,401	10.08%	1	4.17%	1	11.11%
30-39 years	2,820	20.29%	7	29.17%	2	22.22%
40-49 years	2,671	19.21%	3	12.50%	0	0.00%
50-59 years	3,831	27.56%	10	41.67%	4	44.44%
60+ years	3,118	22.43%	3	12.50%	2	22.22%
Total	13,901	100%	24	100%	9	100%

Members by County



Members at a Glance: County						
County	Need	Current # of People	Percentage			
Brevard	12%	1	4%			
Orange	64%	17	68%			
Osceola	9%	0	0%			
Lake	6%	2	8%			
Seminole	9%	3	12%			
Polk (Outside of the EMA)*	0%	2	8%			
Volusia (Outside of the EMA)*	0%	1	4%			

Here's How the Council Can Become More Reflective of the HIV Epidemic...



Look to recruit folks that are...

- Community PWH members
- Race: All
- Gender: Female (especially unaffliated women living with HIV)
- Age: 40-49 (especially unaffliated clients aged 40-49) & 60+
- County: Osceola (not a federal requirement)
- Mandated Seats: None
- Reminder: The Council is always looking for folks who want to see a change in their community and those with various backgrounds and experiences.



Facebook Insights

Central Florida HIV PLANNING COUNCIL

Last 28 Days: Mar 5 – Apr 1

- 5 Page New Likes (Prev.: 5)
- 685 People Reached (Prev.: 1,076)
- 199 Post Engagements (Prev.: 271)



Top 2 Facebook Posts









Instagram Insights



- 804 Posts (Prev.: 787)
- 390 Followers (Prev.: 385)



Top 2 Instagram Posts

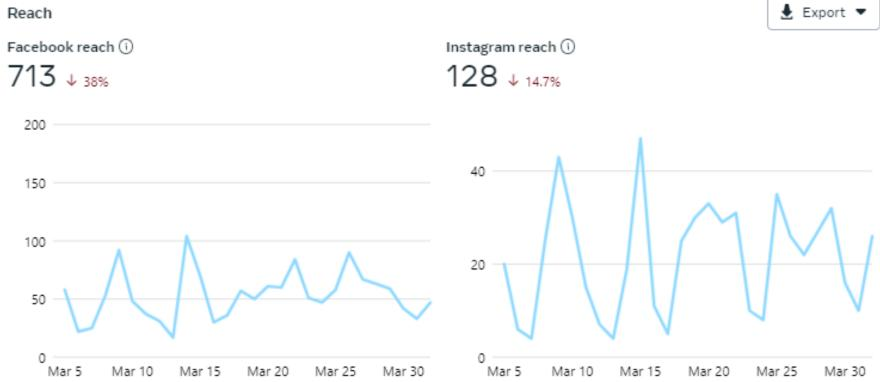






Social Media Stats





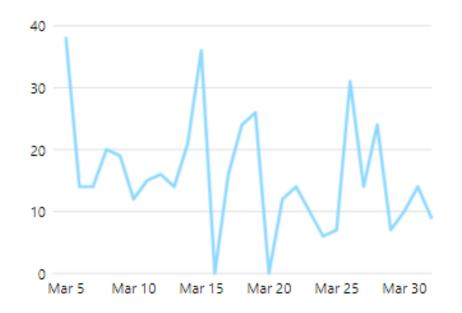
Social Media Stats Cont.



Visits

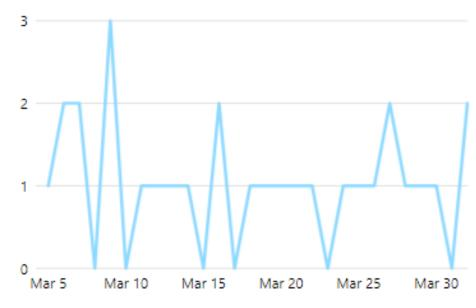
Facebook visits (i)

443 ↓ 52.1%



Instagram profile visits 🕕

29 ↓ 35.6%



Social Media Stats Cont.



